# CLW-3612-W2E-2555-ER series





■ Features:

- Universal AC input / Full range
- ErP step II / CEC level VI compliance
- No load power consumption P < 0.075W
- Protections: Overload / Short circuit / Over Voltage

#### **ELECTRICAL SPECIFICATION**











MODEL	CLW-3612-W2E-2555-ER
OUTPUT	
Rated Voltage	12V
Rated Current	3A
Current Range	0 ÷ 3A
Rated Power	36W
Line Regulation	± 1%
Load Regulation	± 5%
Tolerance [3]	± 8%
Ripple & Noise (max.) [2]	150mV <sub>P-P</sub>
Setup, RiseTime [4]	5000ms, 30ms / 230VAC at full load
Hold up Time (typ.)	4ms / 230VAC at full load

INPUT	
Voltage Range	90 ÷ 264VAC
Frequency Range	47 ÷ 63Hz
Efiiciency (typ.)	86.8%
AC Current (typ.)	0.8A / 115VAC, 0.4A / 230VAC
No load Power Consumption (max.)	0.075W

PROTECTIONS	
Overload	Range: 105-200%
	Auto-recovery.
Short Circuit	Type: hiccup mode, auto-recovery.
Over Voltage	Type: auto-recovery.

## CLW-3612-W2E-2555-ER





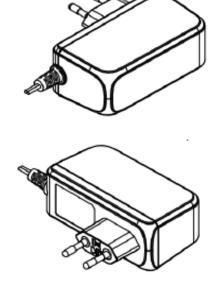
WORKING ENVIRONMENT	
Working Temperature	0°C ÷ 40°C
Working Humidity	10 ÷ 90% RH non-condensing
Storage Temperature and Humidity	-20°C ÷ 85°C, 5 ÷ 90% RH non-condensing

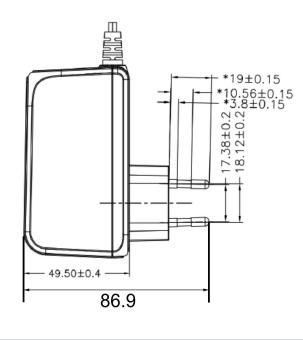
SAFETY and EMC REGULATIONS	
Safety Standards	Compliance to EN 60950-1
Withstand Voltage	IN/OUT: 3.6kVAC
Isolation Resistance	IN/OUT: 50MΩ/500VDC/25°C/70%
EMC Emission	Compliance to EN55032
EMC Immunity	Compliance to EN61000-4-2, -3, -4, -5
Harmonic Current	Compliance to EN61000-3-3; EN61000-3-2

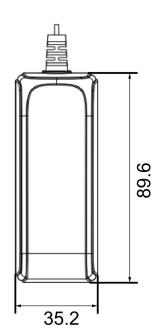
OTHERS		
DC wire and plug	Wire: 20AWG*2C, length = 1500mm	Plug: <b>2.5/5.5</b> , positive inside
Dimensions	86.9 x 35.2 x 89.6mm (L x W x H)	
Net Weight	165.6g	

- 1. All parameters NOT specially mentioned are measured at 230VAC input, rated load and 25°C of ambient temperature.
  2. Ripple & noise are measured at 20MHz of bandwidth by using a 12" twisted pair-wire terminated with a 0.1µF i 47µF parallel capacitor.
- ${\it 3. Tolerance includes set up tolerance, line \ regulation \ and \ load \ regulation.}$
- 4. Setup and rise time is measured from 0 to 90% rated output voltage.
  5. Power supply is considered as component not indented to apply by end-user. Power supply meets safety and EMC standards however the final equipment with power supply must be  ${\it re-quality\ to\ comply\ with\ EMC\ Directives}.$

#### **MECHANICAL SPECIFICATION**







## CLW-3612-W2E-2555-ER



### series

